MARTIN STARNES & ASSOCIATES, CPAs, P.A.

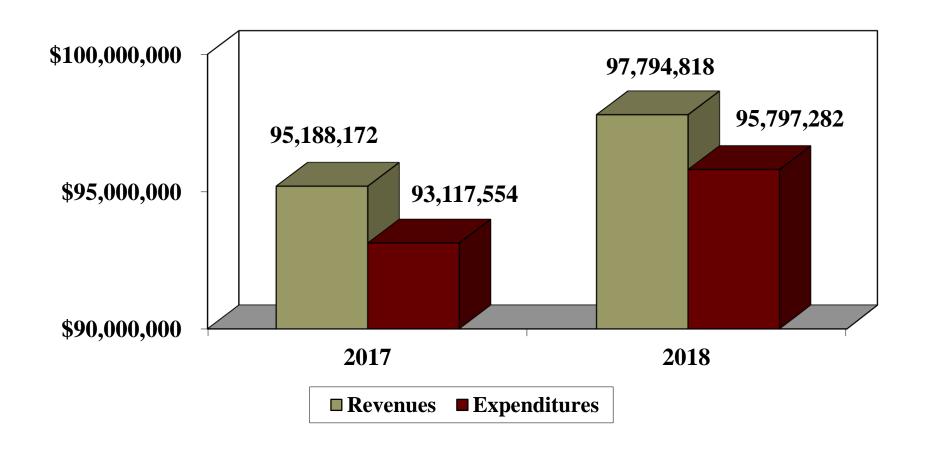
Chatham County

2018 Audited Financial Statements

Audit Highlights

- Unmodified Opinion
- Cooperative staff

General Fund Summary



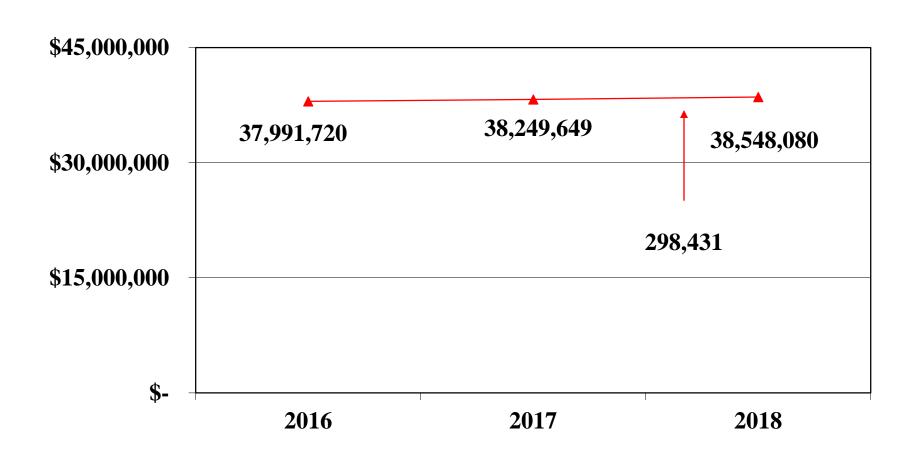
Fund Balance

□ Serves as a measure of the County's financial resources available.

5 Classifications:

- Non spendable not in cash form
- Restricted external restrictions (laws, grantors)
- Committed internal constraints at the highest (Board) level-do not expire, require Board action to undo
- Assigned internal constraints, lower level than committed
- Unassigned no external or internal constraints

Total Fund Balance General Fund



Fund Balance

Available fund balance as defined by the Local Government Commission (LGC) is calculated as follows:

Total Fund Balance

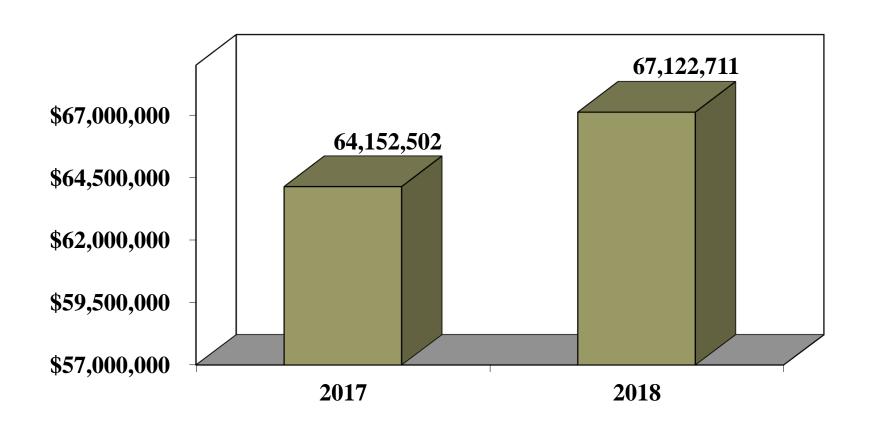
Less: Non spendable (not in cash form, not available)

Less: Stabilization by State Statute (by state law, not available)

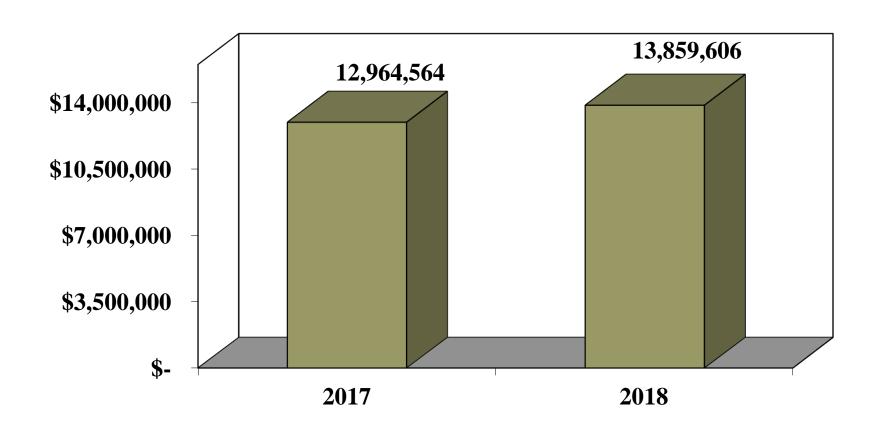
Available Fund Balance

This is the calculation utilized as the basis for comparing you to other units and calculating your fund balance percentages.

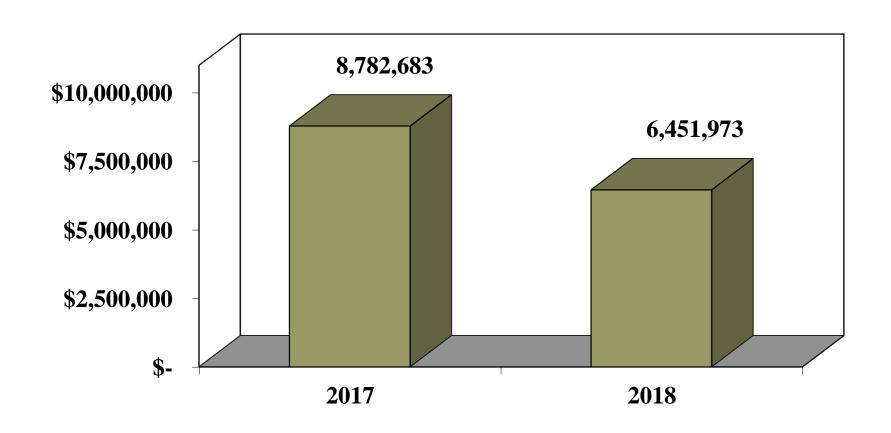
Property Tax



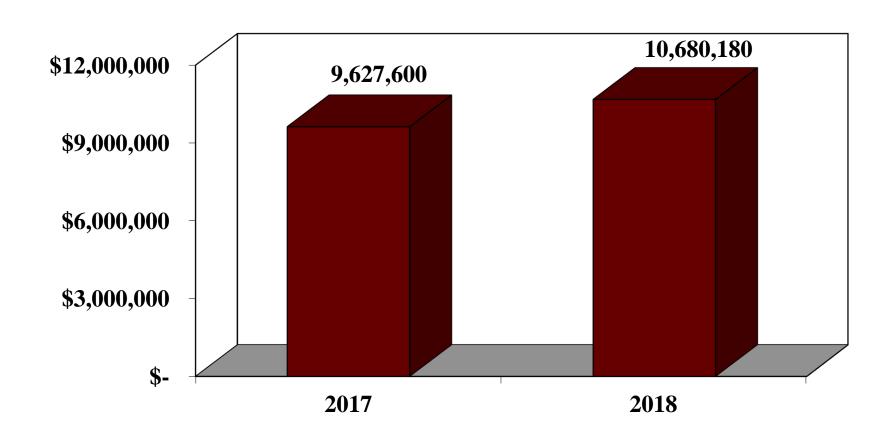
Sales Tax



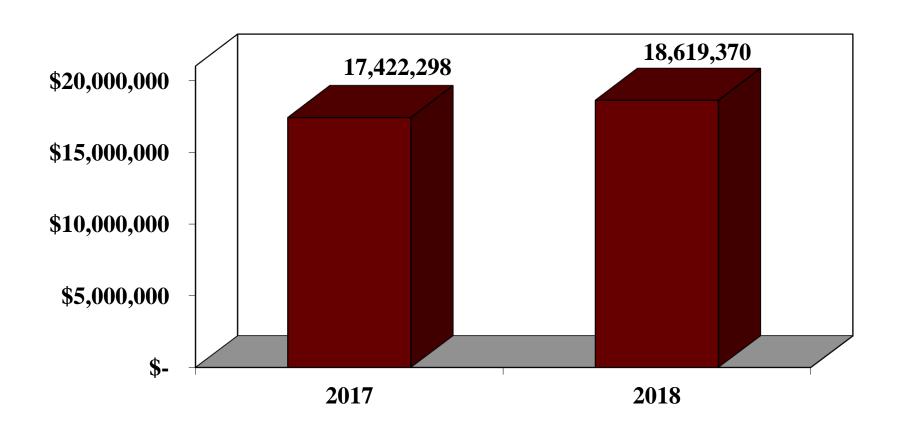
Restricted Intergovernmental



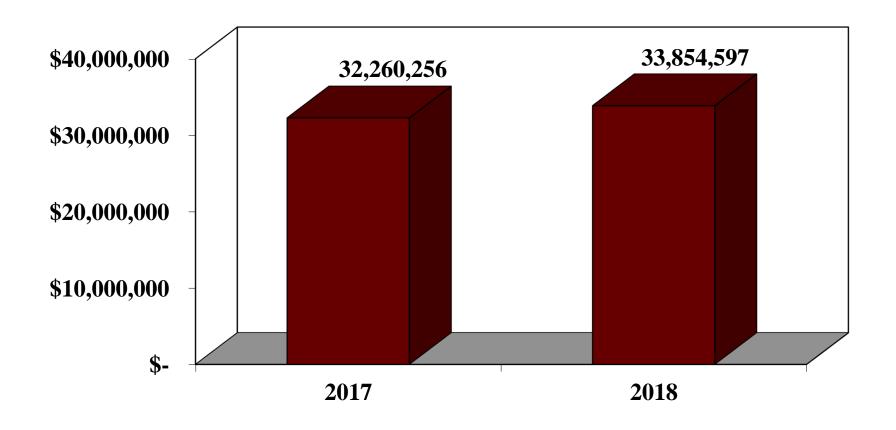
General Government



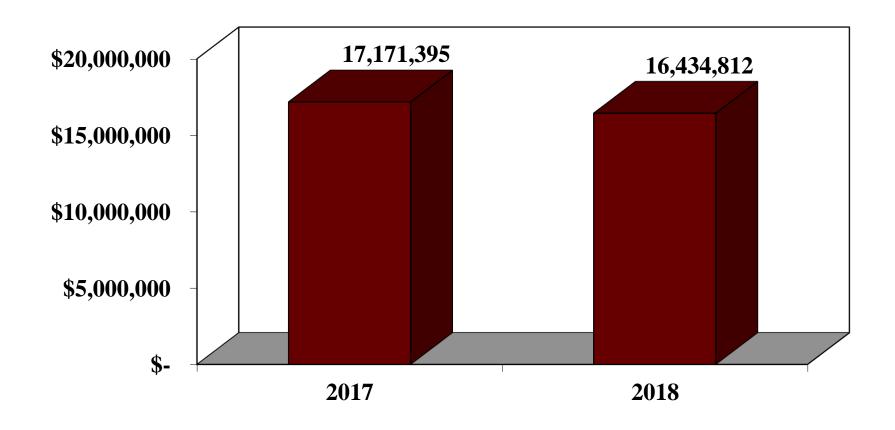
Public Safety



Education



Human Services



Debt Position Governmental and Business-Type Activities

Outstanding debt at 6/30/18: \$ 137,992,929

□ Debt Margin at 6/30/18:

\$ 747,891,423

Enterprise Funds

Utility	<u>2018</u>	<u>2017</u>
Operating Revenues	7,664,182	\$ 7,632,185
Operating Expenses	6,178,761	8,526,066
Operating Income (Loss)	1,485,421	(893,881)
Cash	22,362,224	21,067,783
Total Net Position	57,965,423	56,701,223
Cash Flow Provided by	2 0 60 002	444 404
Operations	3,068,083	411,101

Enterprise Funds

Southeast Water District	<u>2018</u>	<u>2017</u>
Operating Revenues	\$ 701,728	\$ 670,485
Operating Expenses	462,914	458,533
Operating Income (Loss)	238,814	211,952
Cash	477,210	382,763
Total Net Position	469,830	396,160
Cash Flow Provided by Operations	340,431	319,001

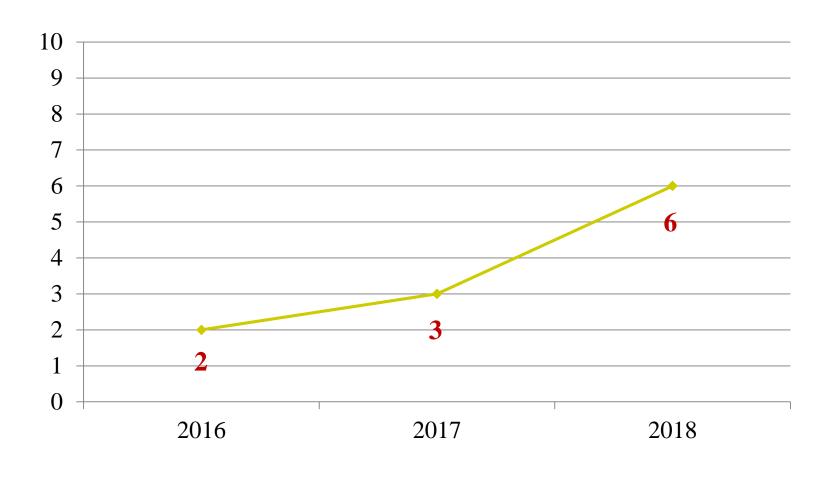
Enterprise Funds

Solid Waste Management	<u>2018</u>	<u>2017</u>	
Operating Revenues \$	3,083,918	\$ 3,064,26	0
Operating Expenses	3,079,844	3,117,34	2
Operating Income (Loss)	4,074	(53,08	2)
Cash	4,614,407	4,043,03	4
Total Net Position	7,136,738	6,904,65	3
Cash Flow Provided by			
Operations	271,608	133,97	1

Compliance

- □ Changes that took place in FY 2018:
 - Direct benefit programs' expenditures are no longer reported on the Schedule of Expenditures of Federal and State Awards
 - Office of State Auditor required Agreed Upon Procedures engagement for State selected programs, separate from audit engagement

Major Programs



Discussion



Questions

Chatham County

MARTIN STARNES
& ASSOCIATES, CPAs, P.A.