

Chatham County BOCC



TOP UPDATE

NEW YEAR, NEW US

- Embarking on a total brand overhaul based on member and community input and culminating in a repositioned web presence late this summer.
- A foundation of collaboration and innovation to bring transportation freedom to our world-class region.

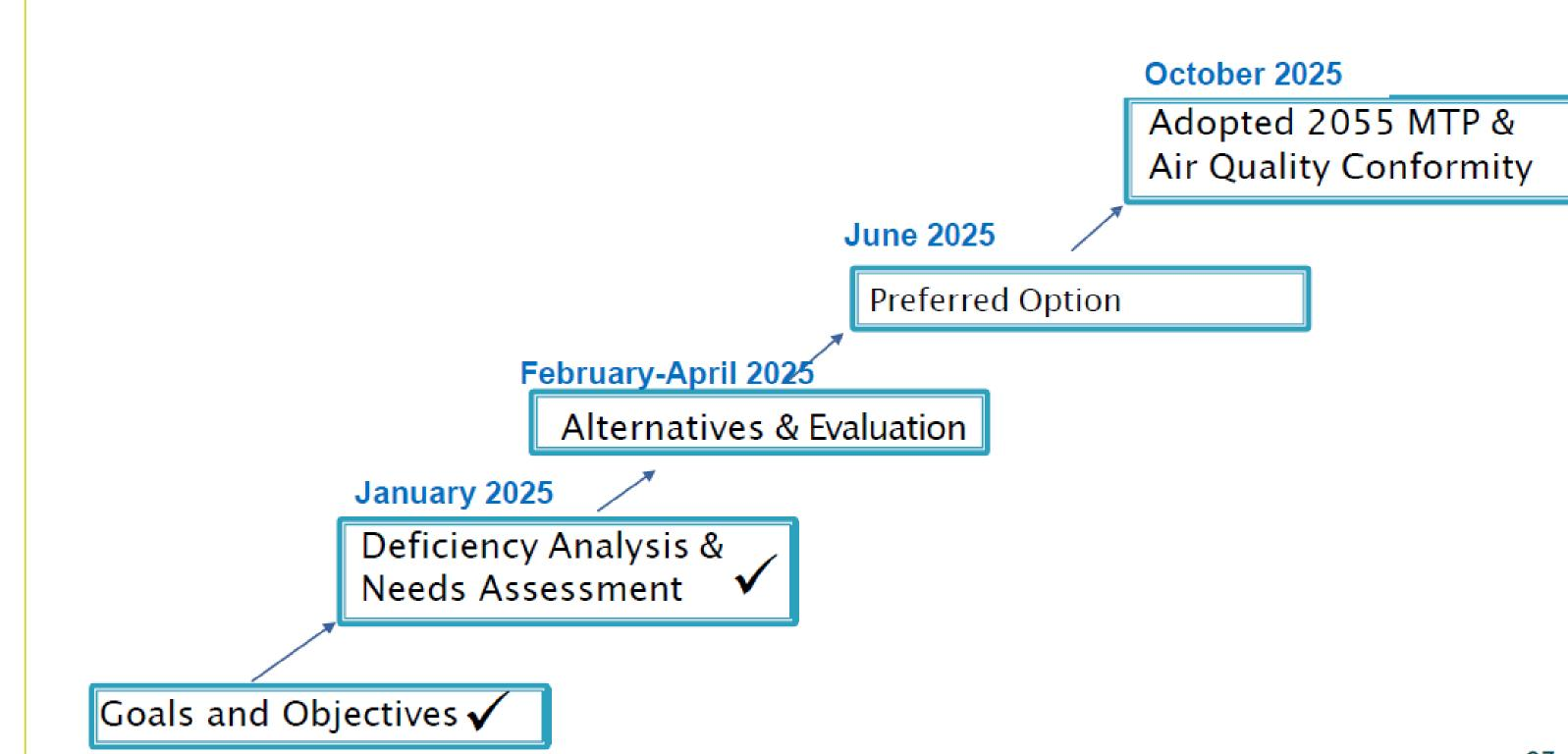
NEXT3 UPDATES







MILESTONES/SCHEDULE



Socioeconomic Data

Total Jobs

County	2020	2055	Change	
County	2020	2055	2020-55	(%)
Chatham	16,696	34,240	17,544	105%
Durham	235,002	445,779	210,777	90%
Orange	74,721	123,580	48,859	65%
Total	326,419	603,598	277,179	85%

Fast growth,
especially Durham
and Chatham
counties.

Total HH Population

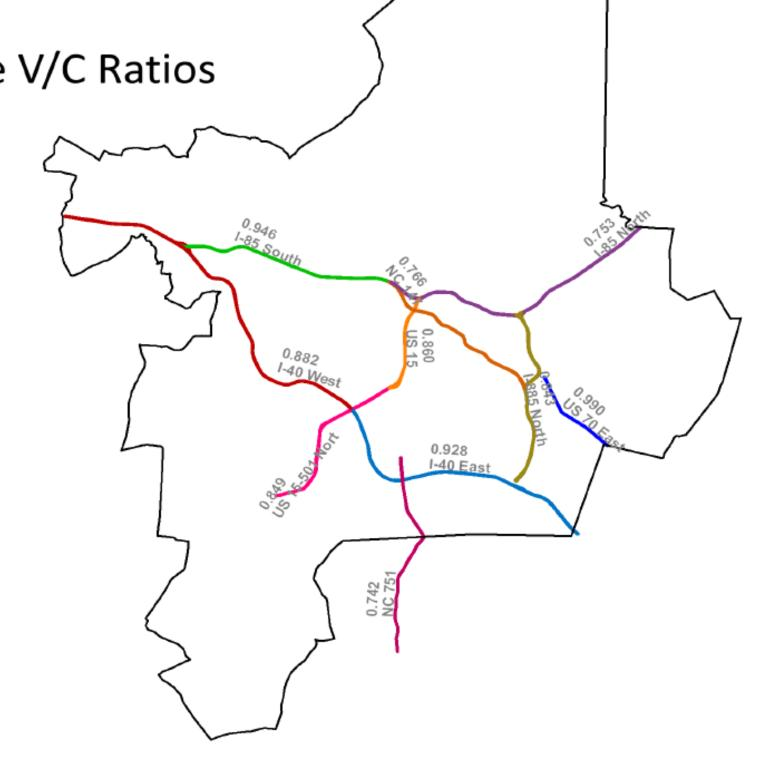
County	2020	2055	Change	
County		2055	2020-55	(%)
Chatham	75,478	122,662	47,184	63%
Durham	310,609	461,230	150,621	48%
Orange	137,348	185,721	48,373	35%
Total	523,435	769,613	246,178	47%

Employment growth outpaces population growth.

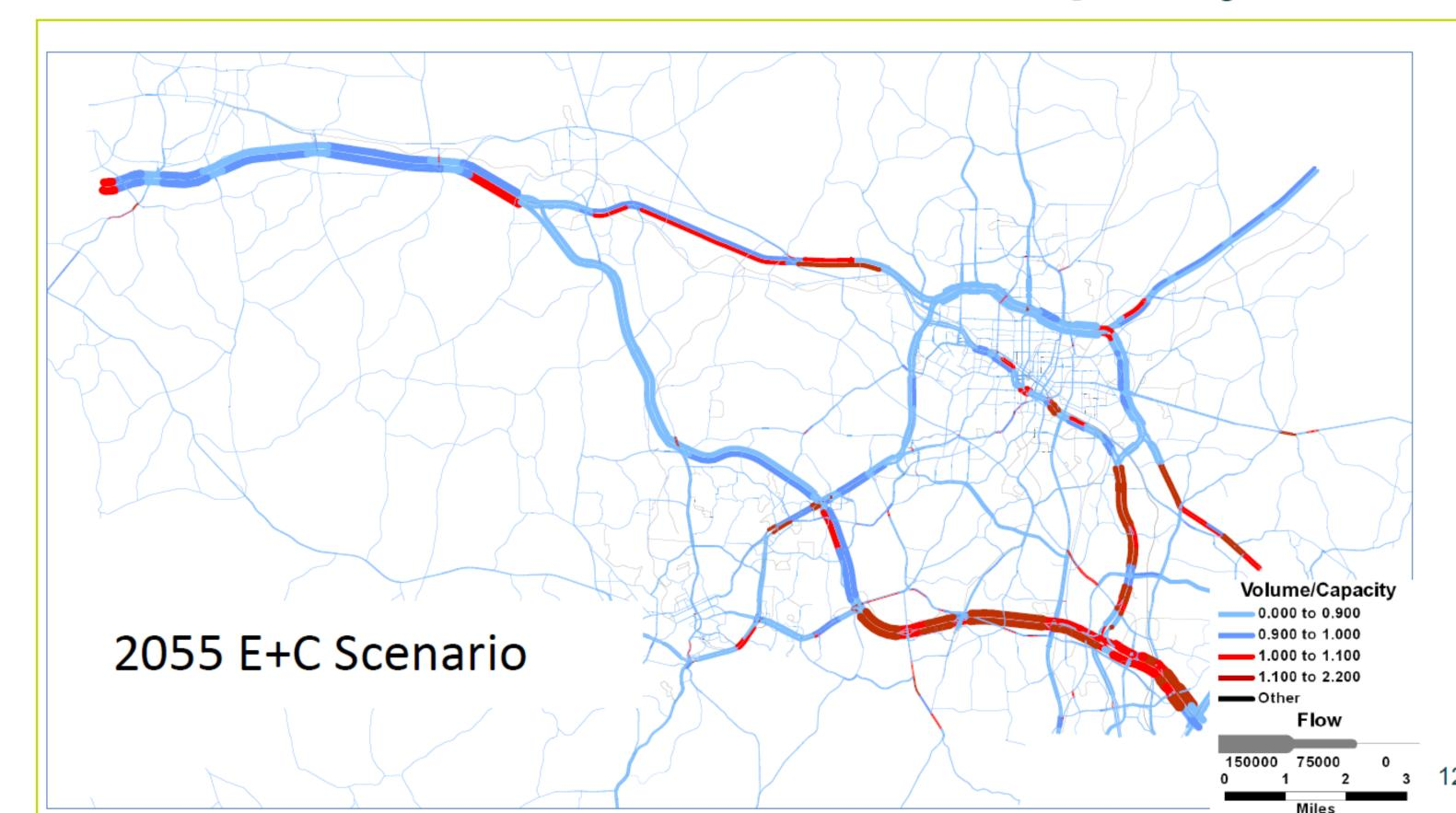
Performance Measures - Corridor



Corridor Name	Avg Daily V/C
US 70 East	0.990
I-85 South	0.946
I-40 East	0.928
I-40 West	0.882
US 15	0.860
US 15-501 North	0.849
I-885 North	0.843
NC 147	0.766
I-85 North	0.753
NC 751	0.742



Network Measure – Traffic Volume/Capacity



Alternative, Scenario & Framework

Destination 2055		E GO						
Scenario Framework			Mobility Investment Foundation					
		Existing (&		Mobility	Complete	Comprehensive		
		Committed)	Trend	Corridors	Communities*	Transport Plan		
	_	Existing	Congestion					
	ior	Condition	Management					
A	Foundat	Indat	Community			9		
		Plans	Deficiency	Plans &	Shared Leadership			
			& Needs Scenario	Trends Scenario	Scenario			
	len	Opportunity	000.10.10	233714773		- 1 -		
111 1 12	l mc	Places (Key						
_	lop	Hubs &				All Together		
Development	ve	REINVEST				Scenario		
	De	Build-Out						

^{*} More focused investment on Complete and Safe Streets, Active Transport, and Transit

Scenario Summary & Comparison

	Deficiencies & Needs	Plans & Trends	Shared Leadership	All Together
Available Funding	\$	\$\$	\$\$\$	\$\$\$\$
Highway Investment				
Bus Investment				
BRT Investment				
Rail Investment				
Bike & Ped Investment	於%	∱ 50	\$ 50	ጵ ጐጵሎ
Development Density				



Doug Plachcinski Doug.Plachcinski@twtpo.org